

Feb 26, 2018 - May 23, 2018

Understand growth and health of your social profiles

Included in this Report

😏 Devon & Severn IFCA

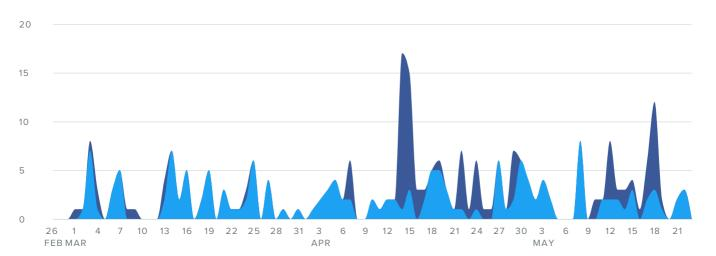
Devon and Severn IFCA

Group Activity Overview

• 240k	4 ,232	▶ 857	
Impressions	Engagements	Link Clicks	

Group Audience Growth

AUDIENCE GROWTH, BY DAY



	TWITTER F	FACEBOOK Change • 8.9%	
Audience Growth Metrics	Totals		
Total Fans	2,721		
New Twitter Followers	130	▲ 5.4 %	
New Facebook Fans	92	▲ 92.9 %	
Total Fans Gained	222	▲ 8.9 %	

Total followers increased by

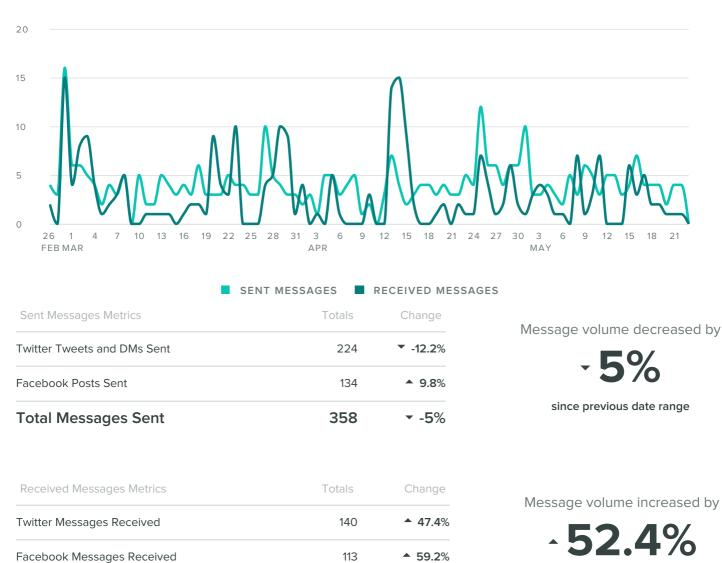


since previous date range

Group Message Volumes

Total Messages Received

MESSAGES PER DAY



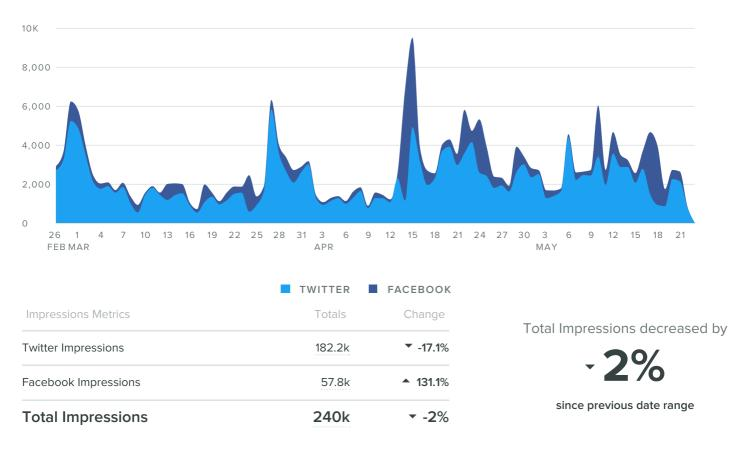
253

52.4%

since previous date range

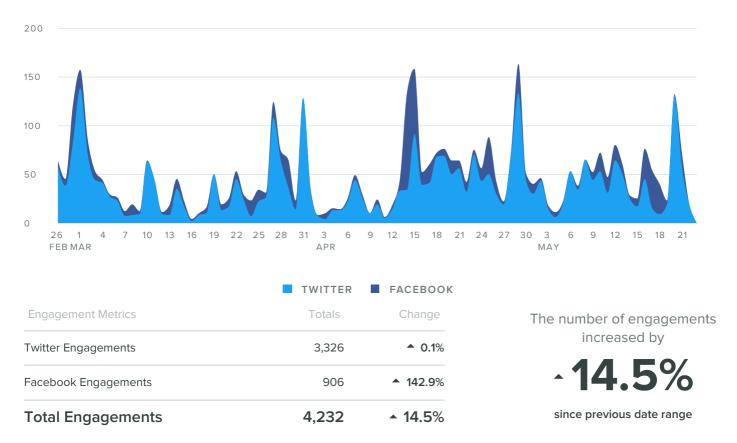
Group Impressions

IMPRESSIONS PER DAY



Group Engagement

ENGAGEMENTS PER DAY



Group Stats by Profile/Page

Profile/Page		Total Fans / Followers	Fan / Follower Increase	Messages Sent	Impressions	Impressions per Post	Engagements	Engagements per Post	Link Clicks
IFCA	Severn IFCA vonSevernIFCA	2,530	5.42%	209	182.2k	871.73	3,326	15.91	497
	and Severn IFCA ness Page	191	92.93%	134	57.8k	431.05	906	6.76	360