

Jan 01, 2018 - Dec 31, 2018

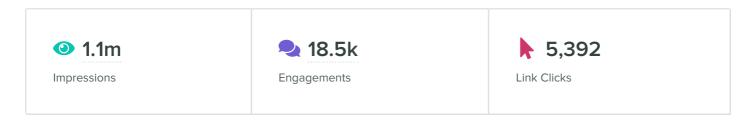
Included in this Report

yDevon & Severn IFCA

Devon and Severn IFCA

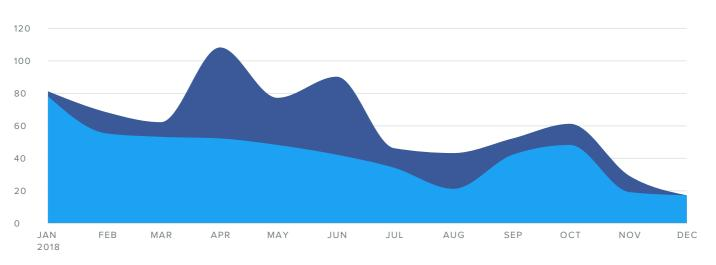


Group Activity Overview



Group Audience Growth

AUDIENCE GROWTH, BY MONTH



Facebook

Twitter

Audience Growth Metrics	Totals	Total Followers % Change
Total Followers	3,077	31.3 %
New Twitter Followers	509	₹ 22.5 %
New Facebook Fans	224	7 269.9 %
Total Followers Gained	733	□ 31.3 %

Total followers increased by

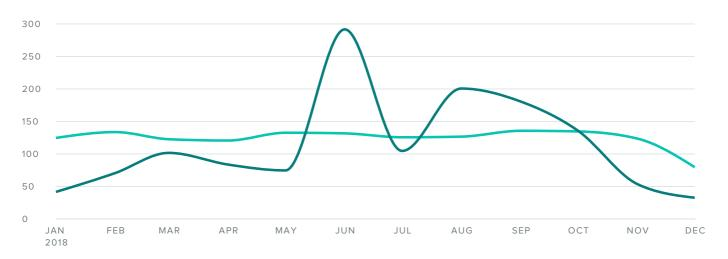
-31.3%

since previous date range



Group Message Volumes

MESSAGES PER MONTH



Sent Mess	20062	Pacaivad	Messages
Jent Mes.	30453	Neceivea	MESSAGES

Total Messages Sent	1,484	₹ 66.6 %
Facebook Posts Sent	568	7 174.4 %
Twitter Tweets and DMs Sent	916	₹ 33.9 %
Sent Messages Metrics	Totals	% Change

Message volume increased by

-66.6%

since previous date range

Total Messages Received	1,364	7 165.4%
Facebook Messages Received	828	₹ 536.9 %
Twitter Messages Received	536	⊅ 39.6%
Received Messages Metrics	Totals	% Change

Message volume increased by

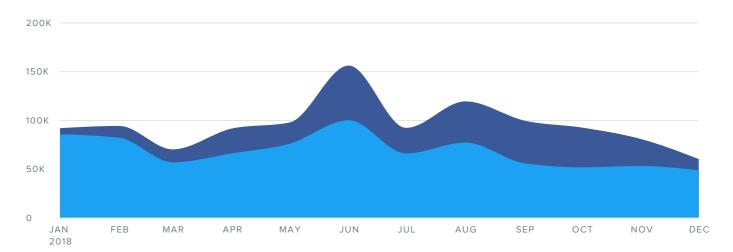
-165.4%

since previous date range



Group Impressions

IMPRESSIONS PER MONTH



	Twitter	Facebook
Impressions Metrics	Totals	% Change
Twitter Impressions	816,304	7 110.4 %
Facebook Impressions	326,964	₹ 482.6 %
Total Impressions	1,143,268	7 157.4 %

Total Impressions increased by

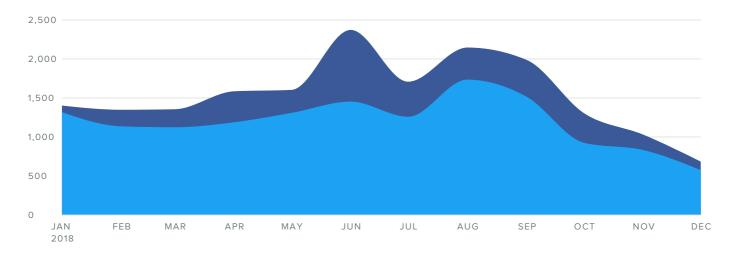
-157.4%

since previous date range



Group Engagement

ENGAGEMENTS PER MONTH



	Twitter	Facebook
Engagement Metrics	Totals	% Change
Twitter Engagements	14,307	7 62.7 %
Facebook Engagements	4,156	₹ 405.6 %
Total Engagements	18,463	7 92 %

The number of engagements increased by

-92%

since previous date range

Group Stats by Profile/Page

Profile/Page	Total Fans / Followers	Fan / Follower Increase	Messages Sent	Impressions	Impressions per Post	Engagements	Engagements per Post	Link Clicks
Devon & Severn IFCA @DevonSevernIFCA	2,770	22.51%	890	816,304	917.2	14,307	16.1	2,412
Devon and Severn IFCA Business Page	307	269.88%	568	326,964	575.6	4,156	7.3	2,980