

Aug 22, 2018 - Nov 22, 2018

Included in this Report

yDevon & Severn IFCA

Devon and Severn IFCA

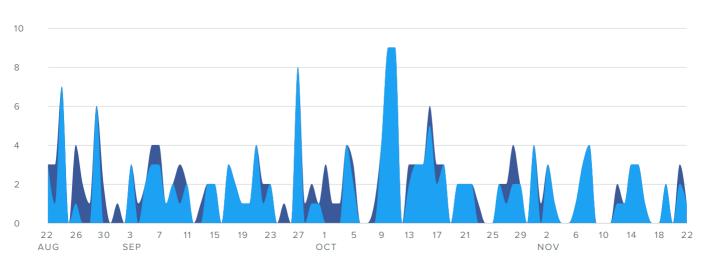


Group Activity Overview



Group Audience Growth

AUDIENCE GROWTH, BY DAY



Facebook

Twitter

Audience Growth Metrics	Totals	% Change
Total Fans	3,045	≈ 5.2%
New Twitter Followers	115	~ 4.4%
New Facebook Fans	36	№ 13.6%
Total Fans Gained	151	~ 5.2%

Total followers increased by

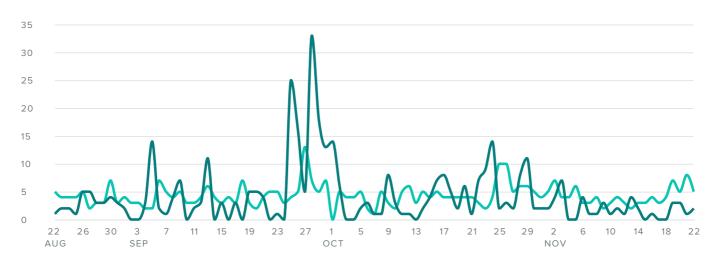
-5.2%

since previous date range



Group Message Volumes

MESSAGES PER DAY



Sent Mes	sages	Received	Messages
----------	-------	----------	----------

Total Messages Sent	401	≈ 3.1%
Facebook Posts Sent	168	№ 13.5%
Twitter Tweets and DMs Sent	233	№ 3.3%
Sent Messages Metrics	Totals	% Change

Message volume increased by

-3.1%

since previous date range

Received Messages Metrics	Totals	% Change
Twitter Messages Received	122	№ 29.9%
Facebook Messages Received	264	№ 36.5%
Total Messages Received	386	№ 34.6%

Message volume decreased by

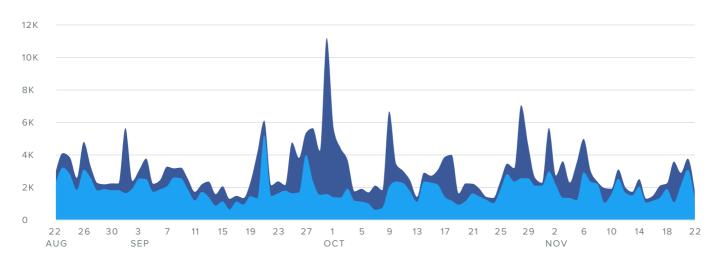
-34.6%

since previous date range



Group Impressions

IMPRESSIONS PER DAY



	Twitter	Facebook	
Impressions Metrics	Totals	% Change	
Twitter Impressions	169.7k	№ 31.7%	
Facebook Impressions	112.3k	№ 8%	
Total Impressions	282k	~ 23.9%	

Total Impressions decreased by

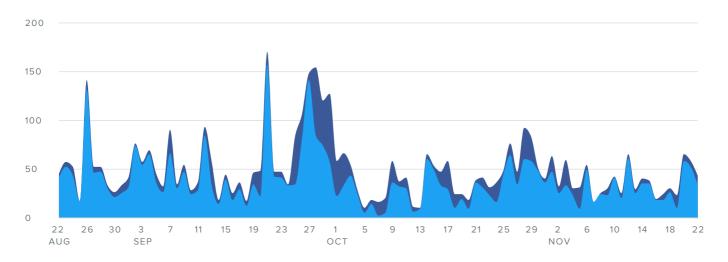
-23.9%

since previous date range



Group Engagement

ENGAGEMENTS PER DAY



Total Engagements	4,630	~ 26.9%
Facebook Engagements	1,065	> 41.1 %
Twitter Engagements	3,565	№ 21.3%
Engagement Metrics	Totals	% Change
	Twitter	Facebook

The number of engagements decreased by

since previous date range

Group Stats by Profile/Page

Profile/Page	Total Fans / Followers	Fan / Follower Increase	Messages Sent	Impressions	Impressions per Post	Engagements	Engagements per Post	Link Clicks
Devon & Severn IFCA @DevonSevernIFCA	2,745	4.37%	229	169.7k	741.2	3,565	15.6	708
Devon and Severn IFCA Business Page	300	13.64%	168	112.3k	668.4	1,065	6.3	1,833